

Lenovo A606 Quick Start Guide v1.0



Read this guide carefully before using your smartphone.

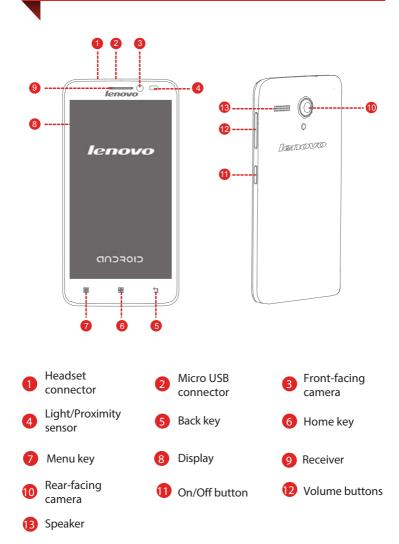
Technical specifications

Model and systemModel: Lenovo A606System: Android
©Dimensions and weightHeight: 141.5 mm (5.6 inches)Width: 73.2 mm (2.9 inches)Depth: 9.2 mm (0.36 inch)Weight: 152 g (0.3 lb)
Processor Processor: MTK MT6582m , Quad Core , 1.3 GHz
Camera Type: CMOS Pixels: 8 megapixels (back) + 2 megapixels (front)
Battery Battery: 2000 mAh
DisplaySize: 5 inchesScreen: 2-touchResolution: 480 × 854 pixelsLCD type: IPS
Wireless Communication Bluetooth 4.0; WLAN 802.11 b/g/n; LTE, WCDMA, GSM; GPS



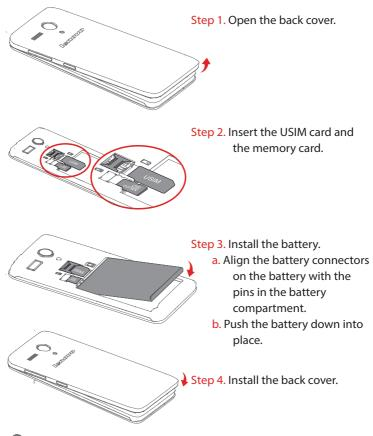
O ① Depending on the measuring method, the dimensions and weight might vary slightly.

First glance



Preparing your smartphone

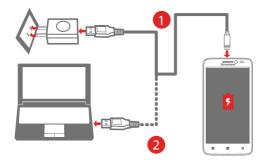
You must insert the USIM card provided by your carrier to use cellular services. Set up your smartphone as shown.



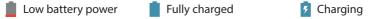
Always turn off your smartphone first before you insert or remove a USIM card. Insert or remove a USIM card with your smartphone on may damage your USIM card or smartphone permanently.

Charging the battery

Charge the battery as shown.



- Method 1. Connect your smartphone to a power outlet using the cable and USB power adapter that come with your smartphone.
- Method 2. Connect your smartphone to a computer using the cable that comes with your smartphone.



Turning on or turning off your smartphone



Turn on: Press and hold the On/Off button until the Lenovo logo appears.

Turn off: Press and hold the On/Off button for a few seconds, then tap **Power off**.

Restart: Press and hold the On/Off button for about 10 seconds.



Your smartphone has a rechargeable battery. For more information about battery safety, see the "Rechargeable battery notice" in the Important Product Information Guide shipped with your smartphone.

Learning more

To learn more information about your Lenovo smartphone and obtain the latest smartphone manuals, go to: http://support.lenovo.com/.

Getting support

For support on network service and billing, contact your wireless network operator. For instructions on how to use your device, go to: http://support.lenovo.com/.

European Union conformity

CE

Radio and Telecommunications Terminal Equipment Directive

This product is in compliance with the essential requirements and other relevant provisions of the Radio and Telecommuni cations Terminal Equipment Directive, 1999/5/EC.

Legal notices

Lenovo and the Lenovo logo are trademarks of Lenovo in the United States, other countries, or both. Other company, product, or service names may be trademarks or service marks of others.

First Edition (July 2014) © Copyright Lenovo 2014

Reduce | Reuse | Recycle





XXXXXXXXXXX Printed in China